TEKNIKFÖRETAGEN BUSINESS SURVEY

Quarter 2 2024

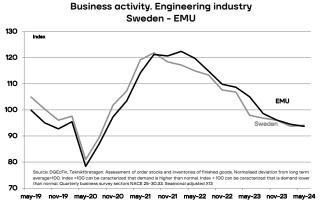


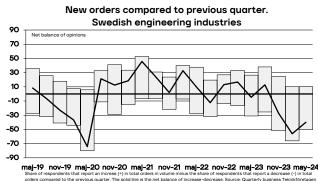
Summary of the business survey from Teknikföretagen

The index for the business situation for the technology industry in Sweden stabilizes during the second quarter but remains below the normal level. Unfortunately, order intake is decreasing to varying degrees for all sub-sectors and groups of suppliers. It is positive, however, that orders do not decrease to the same extent as in the first quarter of this year. The business situation is developing roughly as expected against the background of high interest rates and low growth in Sweden's largest export markets.

Index of the technology industry's overall assessment of the business situation remains largely at the same level as the first quarter of this year. Excluding the pandemic, the index is still at its lowest level since the aftermath of the euro crisis over ten years ago. Through Sweden's extensive trade with the rest of the world, the index follows the usual corresponding index for the technology industry mainly in the Euro area. The contribution to reduced order intake overall, albeit to a lesser extent than in the previous quarter, once again comes from the transport equipment industry followed by the interest-sensitive industry of machinery and equipment. A clear positive factor is a continued strong business situation with increased inflow of orders for manufacturers in electrical engineering and electrical technology. A difficult business situation for the construction sector has resulted in reduced inflow of orders from Sweden for suppliers to the construction industry, but fortunately not as extensive as the first quarter.

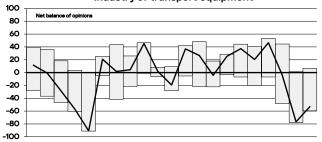
For the engineering industry in total the share of respondents with shortage of skilled metal workers contracts from 25 percent in the previous quarter to 21 percent in the second quarter of 2024. The shortage of engineers is also decreasing slightly compared to the previous quarter. The percentage of companies with full capacity utilization increases somewhat overall from 33 to 35 percent, but still ends up a bit below the long-term average of four out of ten companies.





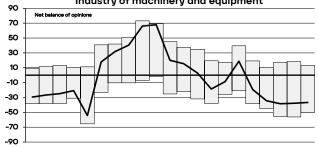


New orders compared to previous quarter. Industry of transport equipment



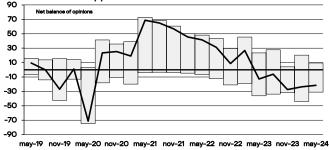
may-19 nov-19 may-20 nov-20 may-21 nov-21 may-22 nov-22 may-23 nov-23 may-24
Share of respondents that report an increse (*) in total orders in volume minus the share of respondents that report a decrease (.) in total orders compared to the previous quarter. The sold line is the net balance of increase-decrease. Source Quarterly business survey Telenkfortegate for sections NACE "9-30. Seasonal algusted XI3"

New orders compared to previous quarter. Industry of machinery and equipment

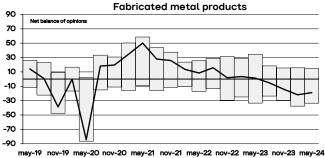


may-19 nov-19 may-20 nov-20 may-21 nov-21 may-22 nov-22 may-23 nov-23 may-24 Share of respondents that report an increse (*) in total orders in volume minus the share of respondents that report an increse (*) in total orders in volume minus the share of respondents that report a decrese (>) orders compared to the previous quarter. The solid line is the net belance of incresse-decresse. Source: Quarterly business survey Teinkifdretagen for sector NACE 2.5 Sessonal adjusted XI3

New orders compared to previous quarter. Suppliers to the construction sector

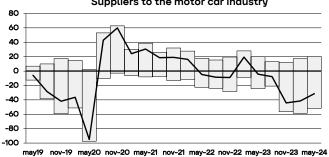


New orders compared to previous quarter.



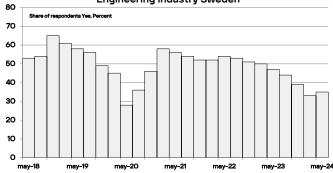
Share of respondents that report an increse (+) in total orders in volume minus the share of respondents that report a decrease (-) in total orders compared to the previous quarter. The solid line is the net balance of increase-decrease. Source: Quarterly business survey Telenkfortengen for sector NACE Sc. Seasonal adjusted XIS

New orders compared to previous quarter. Suppliers to the motor car industry



Share of respondents that report an incress (1) in total orders in volume minus the share of respondents that report a decrease (-) in total orders compared to the previous quarter. The solid line is the net balance of increase-decrease. Suppliers to the motor car industry Source: Quarterly business Teinkildfortagen. Seasonal adjusted XI3

Full capacity utilisation. **Engineering industry Sweden**





BUSINESS SURVEY TEKNIKFÖRETAGEN

ISSN 1403-9559, Published during the second week in March, June, September, and December

Erik Spector, Chief Economist +46 8-782 08 48, erik.spector@teknikforetagen.se
Bengt Lindqvist, Economist +46 8-782 08 34, bengt.lindqvist@teknikforetagen.se

